

## greenEvolution

# flex / flex A

Timeless classic design with unparalleled engineering features.



Versatile profile for renovations and new builds

Unique combination of light input, insulation, safety, and sound proofing

Available with RAL A wall thickness for maximum stability




## Windows are always individual and a value driver

Windows make up just a small percentage of the construction costs yet have a major impact on the home:

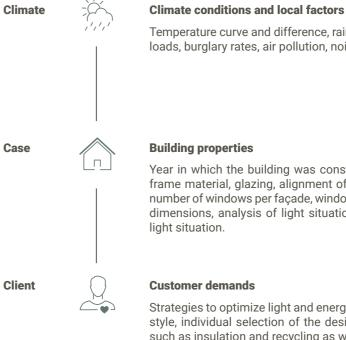
- Windows which match the style of the building give the home a face and increase the value of the property.
- Daylight enhances the ambiance in the home and has a positive effect on physical and mental well-being.
- The energy input of well-insulated windows has the same effect as a heating system.
- Between 25 and 50 % of heating costs and the associated CO, pollution can be reduced thanks to modern windows.
- Windows ensure optimized control of the indoor climate.
- The right windows can slash the risk of burglary by 80 %.
- Noise pollution from the outside can be reduced by up to 75 % in urban regions with suitable windows.

The site, building and residents are all unique. Therefore, there is no such thing as a perfect standard window solution to suit all demands. Price as the sole decision-making criterion does not go far enough. Windows must be configured to the specific requirements in order to become "myWindows".



## The Salamander C3 principle: The route to optimum window configuration

You can use our specially developed procedure to find the window that meets your standards. These three dimensions essentially determine whether your choice of window matches the building and external influences:



Temperature curve and difference, rainfall, hours of sunshine, snowfall, wind loads, burglary rates, air pollution, noise pollution, meters above sea level.

Year in which the building was constructed, living space, storeys, window frame material, glazing, alignment of the building as per GPS coordinates, number of windows per façade, window types, number of cross bars, window dimensions, analysis of light situation: Comparison of actual and desired

Strategies to optimize light and energy input, historical authenticity, regional style, individual selection of the design and materiality, ecological factors such as insulation and recycling as well as costs.

### Climate

As a versatile profile, flex offers an optimum combination of light input, structural design, noise protection, and safety.

The heat transfer coefficient of up to 1.0 W/(m<sup>2</sup>K), makes flex and flex A extremely energy efficient.

Therefore, flex is ideally suited for places where winters are cold. In these cool locations with few hours of sunshine, heating energy can be conserved.

### Case

#### Architectural style/window type

Given its well-balanced properties, flex is ideal for all standard applications from renovations to new builds and suits architectural styles from the 1950s to the present day.

#### Light

The large-area window units that can be created with flex and flex A allow optimal light entry.

### Structural analysis

The flexible structural concept permits the safe use in large-area, modern window units – standard window sizes of up to 2.60 m and windows from floor to ceiling can be implemented.

The timeless appearance and high stability of flex A make it suitable for large window solutions with high structural requirements and strong wind conditions.

#### Orientation

Due to optimized insulation values, flex and flex A can significantly improve the energy balance on the north side of a building. On the building's south side, the structural design facilitates large floor-toceiling elements and thus optimizes the input of light and energy.

### Client

#### **Strategies**

The styles of flex and flex A can be combined with the system free, which is optimized for aesthetic authenticity and natural light. This means that within a buildingdepending on the compass direction or window type-the optimal window configuration of authenticity, light input, insulation and structural analysis is ensured.

#### Surfaces

With a glass thickness of up to 48 mm, sound-proofing of up to 47 dB can be achieved.

#### Burglar resistant

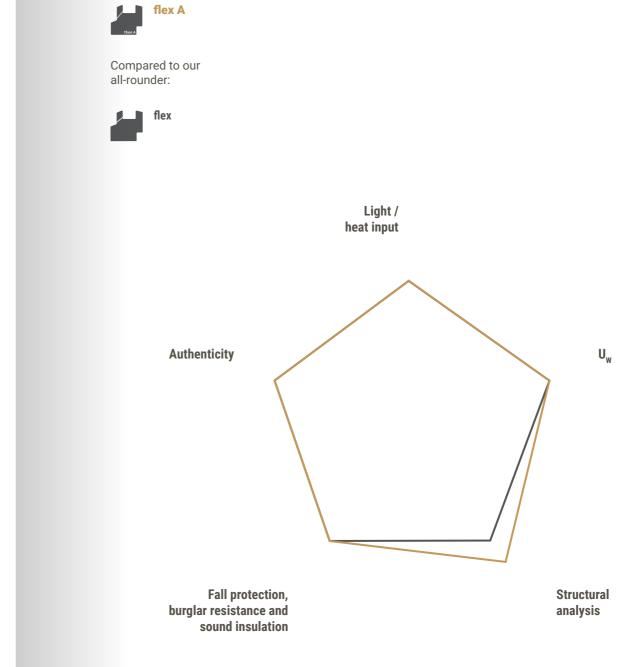
Sound protection

With flex and flex A burglary protection of up to RC3 can be ensured via standard measures.

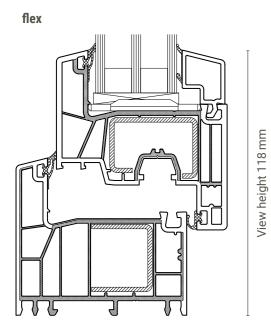
Salamander White, alternatively the basic body is also available in anthracite, cream, brown, and caramel, more than 40 standard film decors are available. aluminum cover.

Additional surfaces for flex A Greta<sup>™</sup>, realMaterial.

## flex combines classic design with an unparalleled engineering features



## The most important values at a glance



flex A View height 118 mm ותהב 5

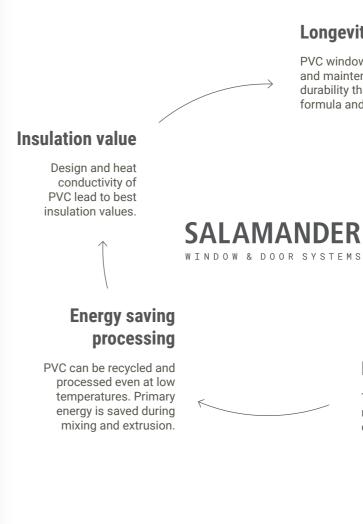
Illustrations not to scale

Thermal insulation	AD U <sub>w</sub> up to 0.77 W/(m <sup>2</sup> K) MD U <sub>w</sub> up to 0.73 W/(m <sup>2</sup> K)	AD U <sub>f</sub> up to 1.1 W/(m <sup>2</sup> K) MD U <sub>f</sub> up to 1.0 W/(m <sup>2</sup> K)
Sound proof	47 dB	_
Safety	up to RC3	_
Construction depth	76 mm	_
Sash view height	48 mm	_
Frame view height	70 mm	_
		Side entrance door sash: Width up to max. 1,000 mm Height up to max. 2,200 mm
Maximum sash sizes	Standard sash: Width up to max. 1,500 mm Height up to max. 2,600 mm	Entrance door sash: Width up to max. 1,200 mm Height up to max. 2,400 mm
	Side-hung window, buttom hung window, and tilt and turn window, bi-fold door or parallel slide & tilt door, entrance door	
Types of opening	flex: Also available as side entrance door	

## The ideal, most sustainable window material – PVC

We specialize in the production of window profiles using the sustainable and long-lasting material PVC and combine this with our innovative realMaterial surfaces. This enables us to create customized windows which not only suit the style of the building, but also bring it to life - on the outside and inside.

Our production facilities are powered by an ever increasing percentage of green electricity from renewable sources and our own water power plant.



Subject to changes, errors, printing and type setting mistakes.

### Longevity

PVC windows need only minimal care and maintenance yet offer longer durability thanks to an optimized formula and more resilient surfaces.

### Stability


PVC remains permanently stable and functional thanks to the chemical and physical profile corner connections.

### Recyclability

The use of PVC enables a closed material cycle since the material can be almost completely recycled.

## SALAMANDER





## We have the perfect window to suit your needs -

thanks to our decades of experience in profile development and PVC extrusion. Long-lasting, customizable and sustainable from the word go: We are continuously developing our systems to offer you the perfect window for the future today.

### Salamander Industrie-Produkte GmbH

Jakob-Sigle-Straße 58 86842 Türkheim Germany

salamander-windows.com









